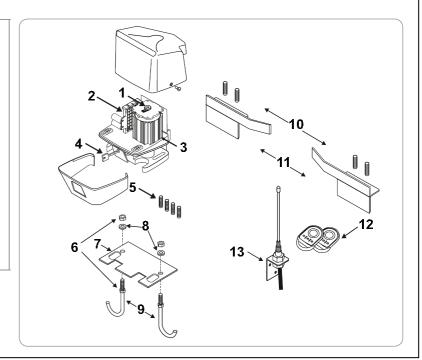
ELIXO 1300 230V RTS

Product reference	1216264	Cancels & replaces	
EAN Code	/	Guarantee	3 years
Pack dimensions (LxHxD)	25 x 35,5 x 27 (cm)	Marketing date	January 2010
Weight	12,50 (kg)		
Pack type	White box		
Minimum order	1		
Delivery mode	According to delivery (pallet or box)		

Pack content:

1	Encoder system
2	Electronic control unit
3	Motor
4	Disengagement keys
5	M8 bolt to set the level of the motor
6	Nuts
7	Mounting plate
8	Washers
9	Locking studs
10	M6 bolts for fitting end limit brackets
11	End limit brackets
12	Keygo remote controls
13	Offset aerial



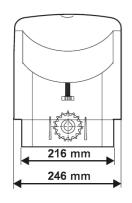
Area of application:

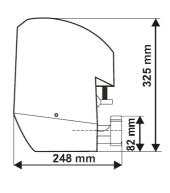
Sliding gates up to 1300 kg and carrying out 100 cycles per day.

Max consecutive cycle:

- 12 cycles for 7 meters long way gate
- 6 cycles for 10 meters long way gate

Dimensions:





Accessories:

1 meter steel rack	9011069
Keygo RTS	1841064
Keypad metal RTS	1841116
230V amber light	9015882
Photo electric cells	9014994
Photo electric metal protection cover	9015132
Rubber strip low profile	9014597
Rubber strip big profile	9014598

TECHNICAL SPECIFICATIONS			
Maximum weight of the gate	1300 kg		
Area of application	Residential and commercial		
Power supply	230 Vac ± 10% 50-60 Hz		
Power consumption	260 W		
Current consumption	2,9 A max.		
Traction and pushing force	1 100 N - adjustable by adjusting the power supply voltage		
Gate speed	10 m/min		
Impact force	Electronic detection - adjustable impact force		
Gate travel management	Integrated encoder		
Slowing zone	Adjustable gate travel		
	Adjustable impact force		
Reduction gearing	steel pinion		
	reduction ratio : 1/28		
Number of cycles	Max per day: 100		
	Max. consecutive :		
	- 12 cycles for a 7 meters long way gate		
	- 6 cycles for a 10 meters long way gate		
	Thermal protection: 150°C		
Motor working time - maximum safety time	300 s		
Operating modes	Sequential (4 steps)		
	Semi automatic (3 steps)		
	Automatic closing options :		
	- Automatic closing time from 0 to 120 seconds		
	- With movement in front of the photoelectric cells		
Motor power supply	1 single-phase motor, 230 Vac, 400W		
Starting time	fixed 2 seconds		
Accessories power supply	24 Vdc, 500 mA		
Wired control input	2 programmable NO inputs :		
	- Complete opening or close only		
	- Pedestrian opening or open only		
	Stop - NC		
Photoelectric cell input	Dry contact : NC		
Safety edge safety input	Dry contact : NC		
Area lighting	230 V AC, 100 W max.		
	Area lighting time: fixed 90 seconds		
Orange light input	230 V AC, 50 W max. with integrated flashing control		
Gate opening indicator output	dry contact : NO 230V, 3A max.		
Aerial input	Impedance 50 Ohms		
Operating temperature	- 20 ℃ to + 60 ℃		
Index protection rating	IP44		
weight	12,5 kg		
Dimensions	246 x 325 x 248 mm		
Built in radio receiver	RTS		
Number of storable remote controls	36		
RTS remote control frequency	433,42 Mhz		

This product, installed in accordance with this guide, complies with EN 12453 and EN 13241-1 standards.

It is the installers responsibility to ensure that the automatic installation and its operation are compliant with the standards in force.

Hereby, somfy, declares that this product is in compliance with the essential requirements and other relevant provisions of directive 1999/5/EC.

A declaration of conformity is available on the web site at www.somfy.com/CE (Elixo 1300V), usable in UE, CH and NO.